

Double C camp building in Laos

1.Project No. : PT170101

2.Date: 2017

3. Location: Laos

4. Scale: more than

3000 m²

5. Category: Double C building

6. Function: Mining camp

7. Characteristics: A total solution to meet the various needs of camp life



项目设计



(1)

5442

PTH owns 100+ architect and engineers at home and abroad, to provide customized design service for client with different requirements. We use the relevant information data of construction projects as the basis of the model to build the building model, and simulate the real information of the building through digital information simulation.

At present, we have finished the Revit research and development of company's products, layin g a solid foundation to finish design effectively and accurately and also presenting details and three dimensional effects of our company's products to customers.

Project features: The project client is a VIP client of our company that has been cooperating for 10 years. The project is the supporting facilities for mining camp of Laos (the owner is an Australian mining developer), including workers dormitory, manager room, office building, kitchen and canteen building, Recreation Room and so on.

Customers pay more attention to insulation, fire prevention and space utilization, so we use double-C structure with rock wool panel to meet the request and the whole building is more beautiful; the structural strength also meets the design needs.

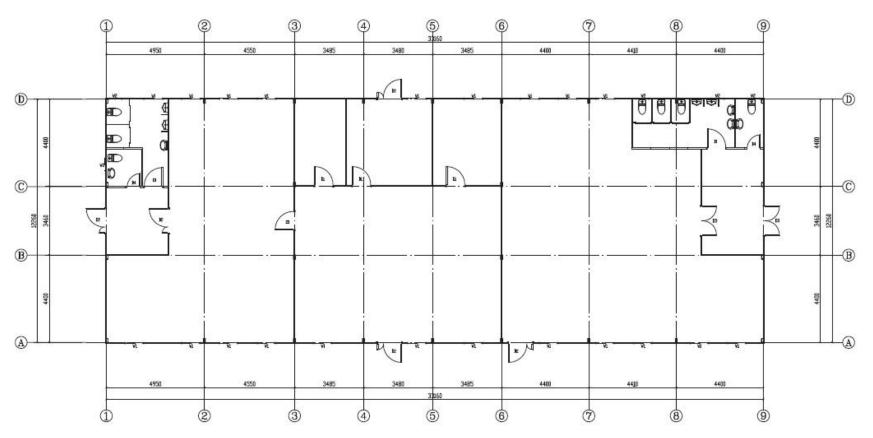
2443 1 84 2 443

DESIGN

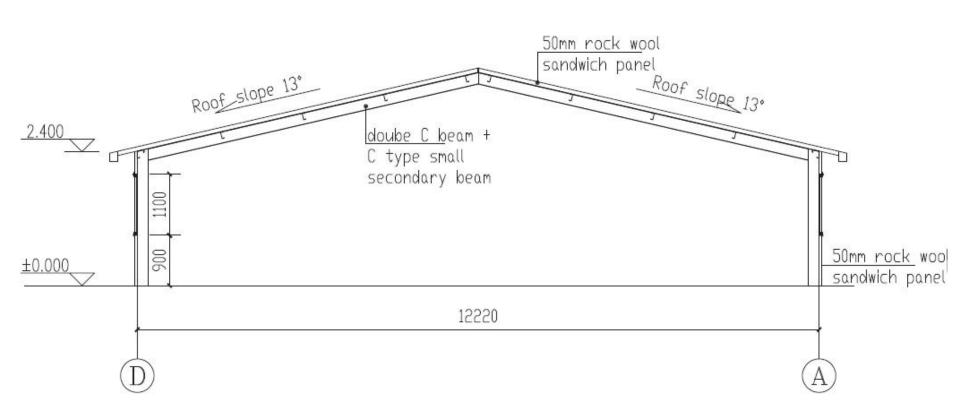


The preliminary design is made in accordance to client's requirement and local building code. After getting the permission by local authority, PTH will do the shop drawing for production.

0

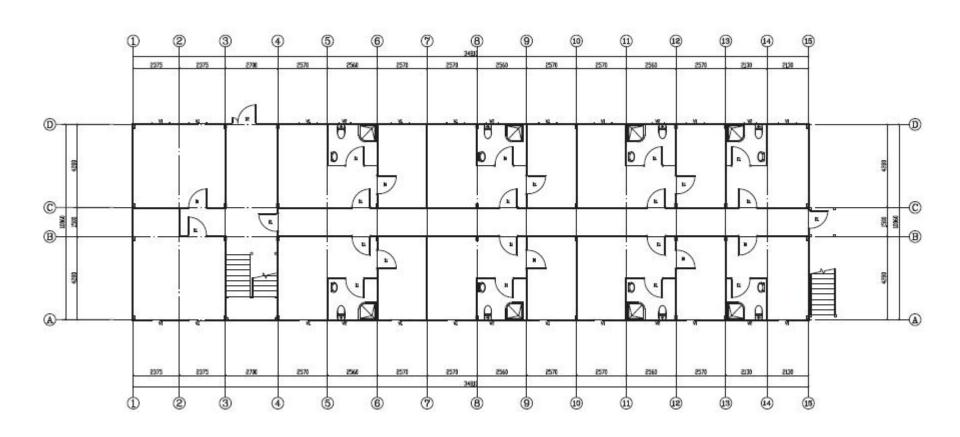






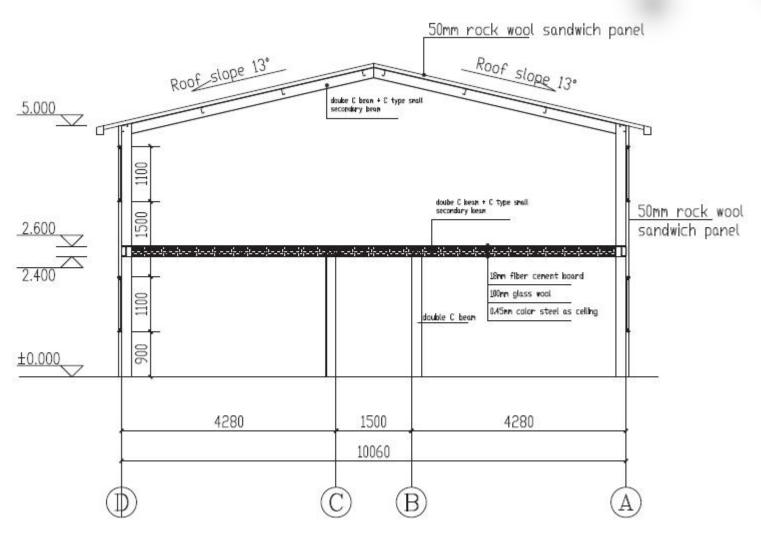
Drawing for canteen





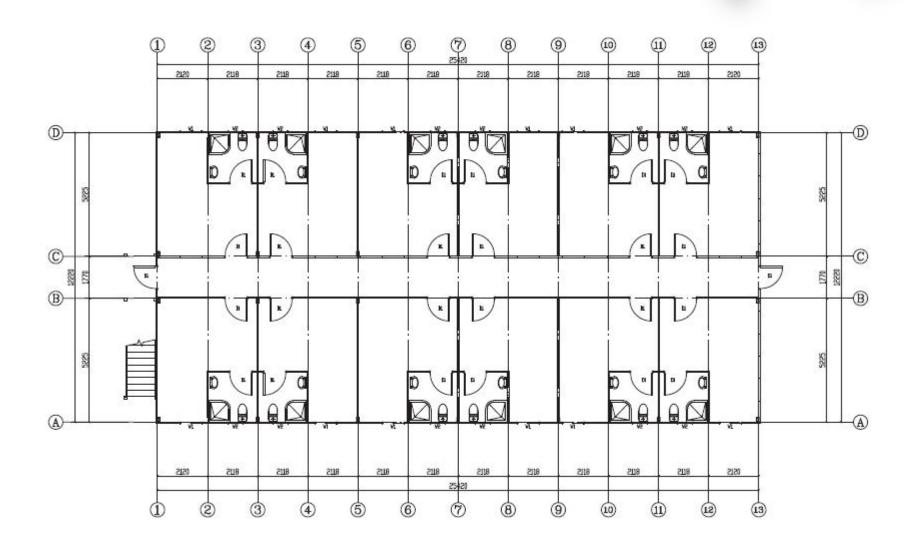
设计图



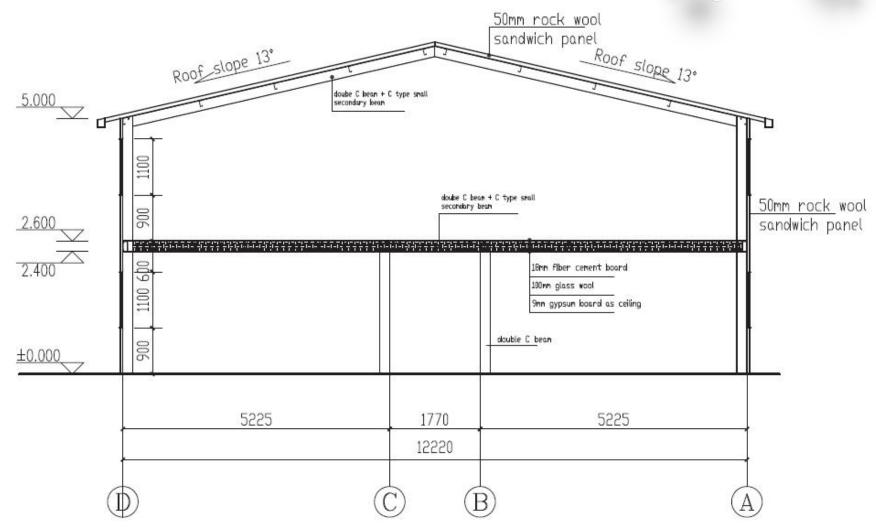


Drawing for expats building





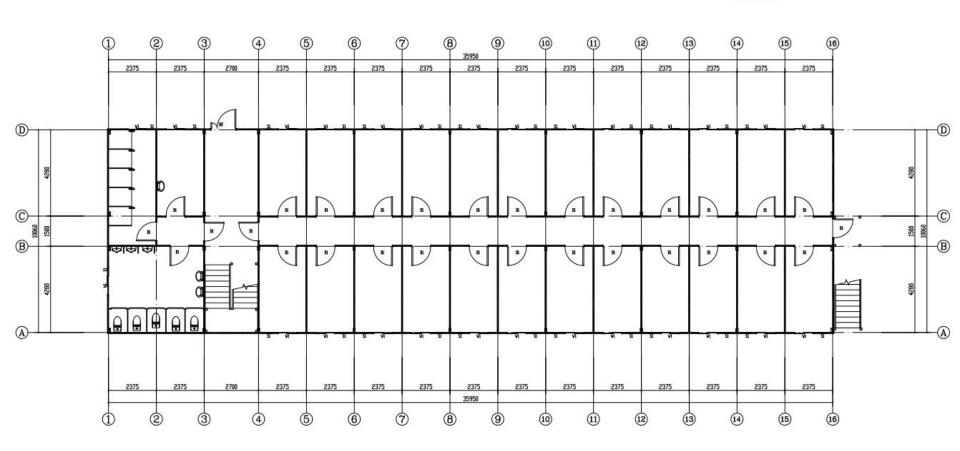


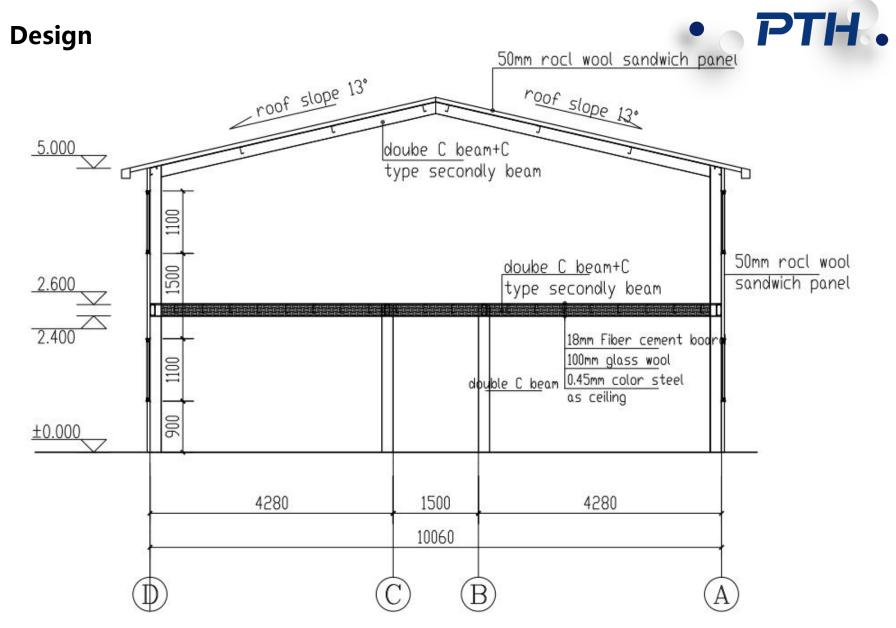


Drawing for senior expats building

设计图



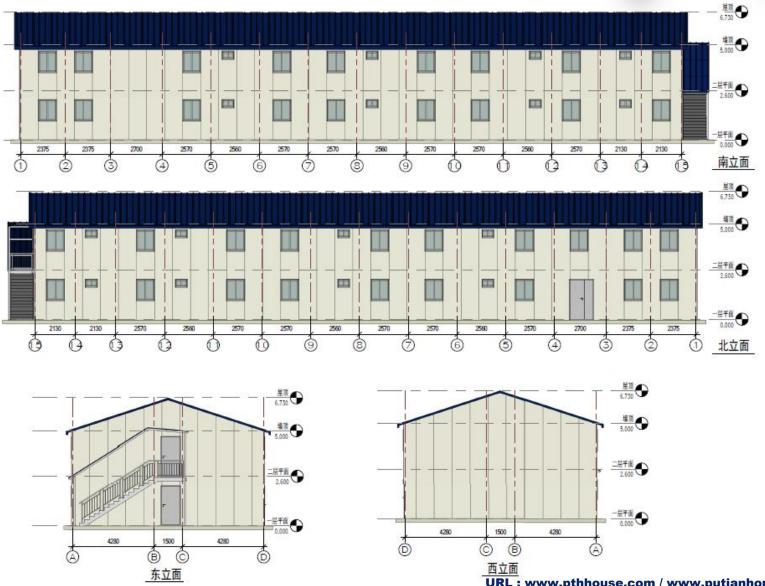


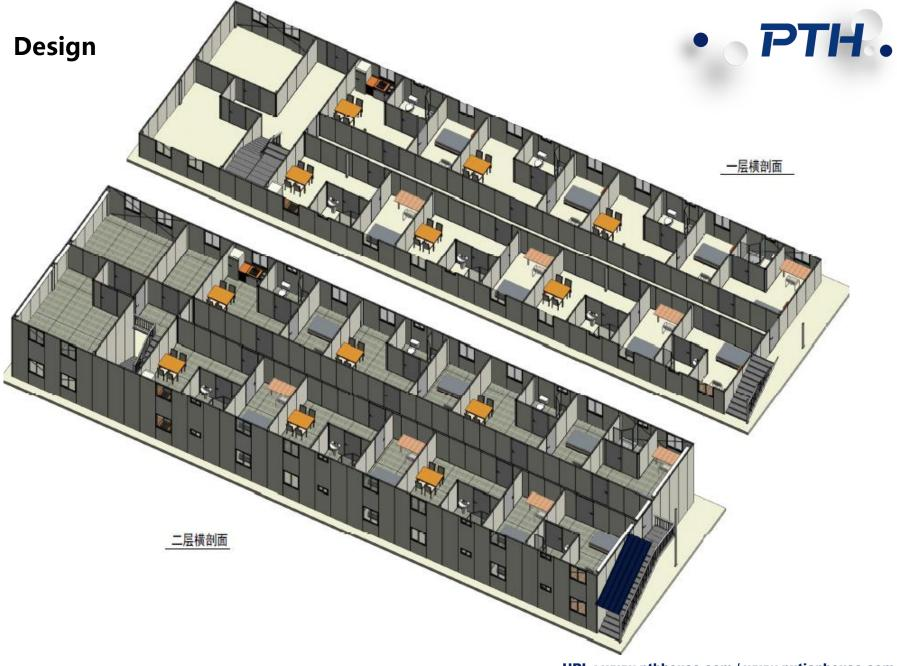


Drawing for worker block

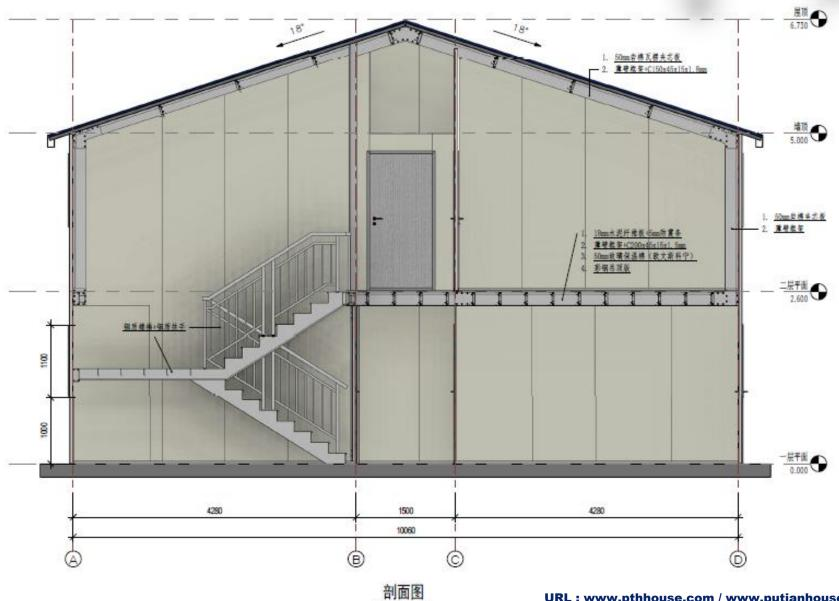
Drawing for Foreign guest dormitory














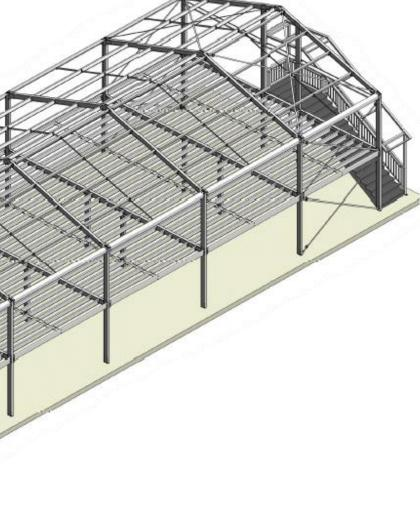


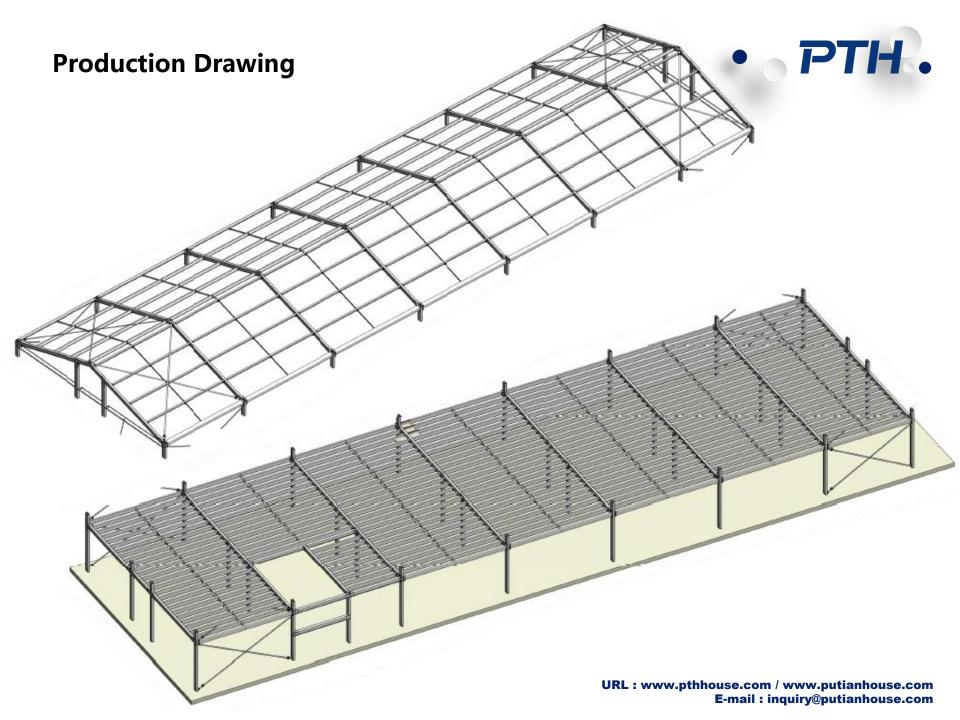




PTH deepen design adopts Tekla and FRAMECAD Structure design software. Before making production drawing, manager will check whether the technical information of the design drawing is clear enough, and then carry out production drawing according to the final design drawing. When deepening the design, we will ensure that the product assembly size deviation standards, welding quality technical requirements, structural connection nodes, product anticorrosion processes, etc. meet the design technical specifications.







PRODUCTION & DELIVERY



PROCUREMENT:

PTH has a mature procurement supply chain, including product raw materials, kitchen and bathroom accessories, home equipment and other supporting facilities. Each year, PTH conducts quality assessments of suppliers, resolutely rejects unqualified suppliers, and guarantees the quality of products from the source.

PRODUCTION:

PTH owns hundreds of fully automatic mechanized production line, which ensures high production efficiency and timely delivery. In the manufacturing process, PTH can provide production progress reports to customers through pictures and video. PTH has a professional quality inspection team which takes strict quality control in each process, and make sure defect product never be delivered to client.

TRANSPORTATION:

PTH, who has more than 20 years of international logistics experience. can provide customers with the best transportation routes, customs declaration, commodity inspection and other services, and truly realizes "door to door."





URL: www.pthhouse.com / www.putianhouse.com E-mail: inquiry@putianhouse.com



PRODUCTION PICTURES





PTH makes random inspection system for the manufacturing process. IPQC makes daily random inspection according to the quality requirement of each order, so as to avoid defect products.

The production team also set up process quality report system. Only those qualified products can be transferred to the next process.





PACKAGE & LOADING



PTH makes the most reasonable package plan according to the structure characteristics and quality requirement. The modular package design of the spare part effectively reduce the package volume. The spare parts of each module is packed in a separate package, these small package modular combination ensures a easy transportation and installation, which in return makes the loading and unloading much easier, and greatly reduces labor cost.











URL: www.pthhouse.com / www.putianhouse.com E-mail: inquiry@putianhouse.com




PTH will provide complete and detailed installation drawings for the product. PTH has professional photography and post-production personnel who can provide installation videos for the product and intuitively demonstrate the installation steps and installation details of the product.

PTH owns on-site installation guidance experience for dozens of projects such as Mozambican light steel villa resorts, Chilean container camps, etc. It can provide EPC construction services and technical guidance according to the needs of customers to ensure the smooth and safe construction of the houses required by customers and realize real "Check-in".





















CLIENT FEEDBACK

























